# Children's access to housing

Katharine Hall (Children's Institute, University of Cape Town)

Section 26 of the Constitution of South Africa provides that "everyone has the right to have access to adequate housing", and section 28(1)(c) gives children "the right to ... shelter".1

Article 27 of the UN Convention on the Rights of the Child states that "every child has the right to a standard of living adequate for his/her development" and obliges the state "in cases of need" to "provide material assistance and support programmes, particularly with regard to ... housing".2

#### Distribution of children living in urban and rural areas

This indicator describes the number and proportion of children living in urban and rural areas in South Africa.

Location is one of the seven elements of adequate housing identified by the UN Committee on Economic, Social and Cultural Rights.<sup>3</sup> Residential areas should ideally be situated close to work opportunities, clinics, police stations, schools and child-care facilities. In a country with a large rural population, this means that services and facilities need to be well distributed, even in areas that are not densely populated. In South Africa, service provision and resources in rural areas lag far behind urban areas.

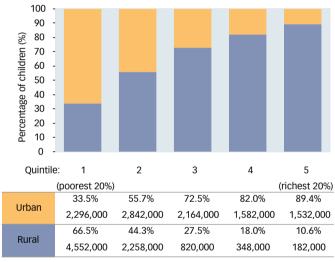
The General Household Survey captures information on all household members, making it possible to look at the distribution of children and adults in urban and non-urban households. Nearly half of South Africa's children (44%) lived in rural households in 2015 equivalent to 8.2 million children. Looking back over a decade, there seems to be a slight shift in the distribution of children towards urban areas: in 2002, 47% of children were found in urban households, and this increased to 56% by 2015. A consistent pattern over the years is that children are more likely than adults to live in rural areas: In 2015, 68% of the adult population was urban, compared with 56% of children.

There are marked provincial differences in the rural and urban distribution of the child population. This is related to the distribution of cities in South Africa, and the legacy of apartheid's spatial arrangements where women, children and older people in particular were relegated to the former homelands. The Eastern Cape, KwaZulu-Natal and Limpopo provinces alone are home to about three-quarters (73%) of all rural children in South Africa. KwaZulu-Natal has the largest child population in numeric terms, with 2.5 million (62%) of its child population being classified as rural. The province with the highest proportion of rural children is Limpopo, where only 16% of children live in urban areas. Proportionately more children (40%) live in the former homelands, compared with adults (28%). Over 99% of children living in the former homeland areas are African.

Children living in the Gauteng and Western Cape are almost entirely urban based (97% and 95% respectively). These provinces historically have large urban populations. The greatest provincial increase in the urban child population has been in the Free State, where the share of children living in urban areas increased from 66% of the child population in 2002 to 85% in 2015. The Eastern Cape shows signs of urbanisation too, with the urban child population increasing by 50% since 2002.

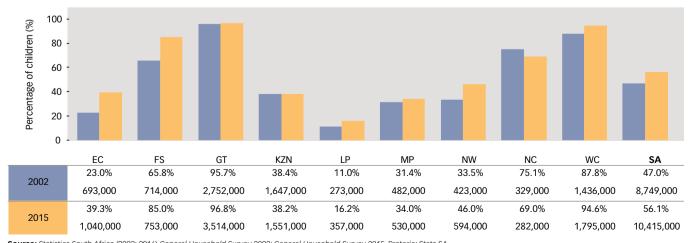
Rural areas, and particularly the former homelands, are known to have much poorer populations. Two-thirds of children in the poorest income guintile live in rural areas compared with 11% in the richest quintile. The inequalities also remain strongly racialised. Over 90% of White, Coloured and Indian children are urban, compared with 49% of African children. There are no statistically significant differences in child population in urban and rural areas across age groups.

Figure 5a: Children living in urban areas, by income quintile, 2015



Source: Statistics South Africa (2016) General Household Survey 2015. Pretoria: Stats SA. Analysis by Katharine Hall & Winnie Sambu, Children's Institute, UCT.

Figure 5b: Children living in urban areas, by province, 2015



Source: Statistics South Africa (2003; 2016) General Household Survey 2002; General Household Survey 2015. Pretoria: Stats SA.

Analysis by Katharine Hall & Winnie Sambu, Children's Institute, UCT

### Children living in formal, informal and traditional housing

This indicator shows the number and proportion of children living in formal, informal and traditional housing. For the purposes of the indicator, "formal" housing is considered a proxy for adequate housing and consists of: dwellings or brick structures on separate stands; flats or apartments; town/cluster/semi-detached houses; units in retirement villages; rooms or flatlets on larger properties provided they are built with sturdy materials. "Informal" housing consists of: informal dwellings or shacks in backyards or informal settlements; dwellings or houses/flats/rooms in backyards built of iron, wood or other non-durable materials; caravans or tents. "Traditional dwelling" is defined as a "traditional dwelling/hut/structure made of traditional materials" situated in a rural area. These dwelling types are listed in the General Household Survey, which is the data source.

Children's right to adequate housing means that they should not have to live in informal dwellings. One of the seven elements of adequate housing identified by the UN Committee on Economic, Social and Cultural Rights is that it must be "habitable".4 To be habitable, houses should have enough space to prevent overcrowding, and should be built in a way that ensures physical safety and protection from the weather.

Formal brick houses that meet the state's standards for quality housing could be considered "habitable housing", whereas informal dwellings such as shacks in informal settlements and backyards would not be considered habitable or adequate. Informal housing in backyards and informal settlements makes up the bulk of the housing backlog in South Africa. "Traditional" housing in rural areas cannot necessarily be assumed to be inadequate. Some traditional dwellings are more habitable than new subsidy houses – they can be more spacious and better insulated, for example.

Access to services is another element of "adequate housing". Children living in formal areas are more likely to have services on site than those living in informal or traditional dwellings. They are

also more likely to live closer to facilities like schools, libraries, clinics and hospitals than those living in informal settlements or rural areas. Children living in informal settlements are more exposed to hazards such as shack fires and paraffin poisoning.

The environmental hazards associated with informal housing are exacerbated for very young children. The distribution of children in informal dwellings is slightly skewed towards younger children and babies: 40% of children in informal housing are in the 0 – 5-year age group. Of children aged two and under, 11% live in informal dwellings, after which the rate declines slightly with age. Given that this trend has remained consistent over a number of years, it seems likely that it is the result of child mobility or changing housing arrangements for children as they get older, rather than indicating an increase in informality over time.

In 2015, over 1.6 million children (9%) in South Africa lived in backyard dwellings or shacks in informal settlements. The number of children in informal housing has declined slightly from 2.3 million (12%) in 2002. The provinces with the highest shares of informally housed children are North West (17%), Western Cape (17%), Free State (14%) and Gauteng (13%). Limpopo has the lowest share (3%) of children in informal housing and the highest proportion (93%) in formal dwellings.

The Eastern Cape and KwaZulu-Natal have by far the largest shares of children living in traditional dwellings (39% and 26% respectively). The distribution of children in formal, informal and traditional dwellings has remained fairly constant since 2002. But racial inequalities persist. Almost all White children (99.8%) live in formal housing, compared with only 76% of African children. Access to formal housing increases with income. Ninety-nine percent of children in the wealthiest 20% of households live in formal dwellings, compared with just over two-thirds (70%) of children in the poorest income quintile.

100 90 Percentage of children (%) ጸበ 70 60 50 40 30 20 10 0 FC. FS GT K7N LP MP NW NC. WC SA 84.6% 83.1% 78 9% 56.0% 83.8% 86.7% 71.4% 93.3% 87.1% 82.0% Formal 1,481,000 742,000 3,147,000 2,902,000 2,052,000 1,357,000 1,059,000 346,000 1,576,000 14,661,000 14.2% 16.8% 8.7% 14.1% 5.1% 13.0% 3.0% 3.4% 16.9% 6.1% Informal 75,000 95,000 218,000 58,000 318,000 1,616,000 136,000 125,000 471.000 122,000 1.2% 0.1% 12.4% 38.9% 2.1% 0.3% 25.6% 3.3% 6.8% 1.1% Traditional 1,027,000 19,000 12,000 1,038,000 72,000 106,000 14,000 5,000 2,000 2,299,000

Figure 5c: Children living in formal, informal and traditional housing, by province, 2015

**Source:** Statistics South Africa (2016) *General Household Survey 2015*. Pretoria: Stats SA Analysis by Katharine Hall & Winnie Sambu, Children's Institute, UCT.

## Children living in overcrowded households

Children are defined as living in overcrowded dwellings when there is a ratio of more than two people per room (excluding bathrooms but including kitchen and living room). Thus, a dwelling with two bedrooms, a kitchen and sitting-room would be counted as overcrowded if there were more than eight household members.

The UN Committee on Economic, Social and Cultural Rights defines "habitability" as one of the criteria for adequate housing.<sup>5</sup> Overcrowding is a problem because it can undermine children's needs and rights. For instance, it is difficult for school children to do homework if other household members want to sleep or watch television. Children's right to privacy can be infringed if they do not have space to wash or change in private. The right to health can be infringed as communicable diseases spread more easily in overcrowded conditions, and young children are particularly susceptible to the spread of disease. Overcrowding also places children at greater risk of sexual abuse, especially where boys and girls have to share beds, or children have to share with adults.

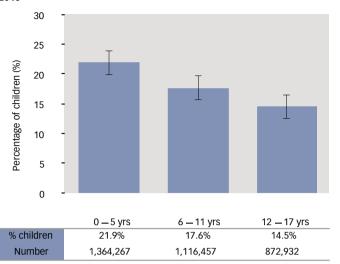
Overcrowding makes it difficult to target services and programmes to households effectively - for instance, urban households are entitled to six kilolitres of free water, but this household-level allocation discriminates against overcrowded households because it does not take account of household size.

In 2015, 3.4 million children lived in overcrowded households. This represents 18% of the child population – much higher than the proportion of adults living in crowded conditions (10%). Overcrowding is associated with housing type: 59% of children who stay in informal dwellings also live in overcrowded conditions, compared with 24% of children in traditional dwellings and 12% of children in formal housing.

Young children are significantly more likely than older children to live in overcrowded conditions. Twenty-two percent of children below six years live in crowded households, compared to 18% of children aged 6 - 11, and 15% of children over 12 years.

There is a strong racial bias in children's housing conditions. While 19% of African and 21% of Coloured children live in crowded conditions, very few White and Indian children (less than one percent) live in overcrowded households. Children in the poorest 20% of

Figure 5d: Children living in overcrowded households, by income quintile, 2015

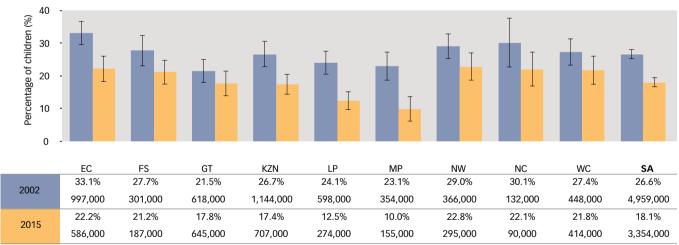


Source: Statistics South Africa (2016) General Household Survey 2015. Pretoria: Stats SA Analysis by Katharine Hall & Winnie Sambu, Children's Institute, UCT

households are more likely to be living in overcrowded conditions (23%) than children in the richest 20% of households (1%).

The average household size has gradually decreased from 4.5 at the time of the 1996 population census, to around 3.4 in 2015, indicating a trend towards smaller households, which may in turn be linked to the provision of small subsidy houses and the splitting of households into smaller units. Households in which children live are larger than the national average. The mean household size for adultonly households is 1.7, while the mean household size for households with children is 4.9.6

Figure 5e: Children living in overcrowded households, 2002 & 2015, by province



Source: Statistics South Africa (2003; 2016) General Household Survey 2002; General Household Survey 2015. Pretoria: Stats SA. Analysis by Katharine Hall & Winnie Sambu, Children's Institute, UCT.

#### References

- Constitution of the Republic of South Africa, Act 108 of 1996
- Office of the High Commissioner of Human Rights (1989) Convention on the Rights of the Child, UN General Assembly Resolution 44/25. Geneva: United Nations
- Office of the United Nations High Commissioner for Human Rights (1991) The Right to Adequate Housing (Art.11 (1)): 13/12/91. CESCR General Comment 4. Geneva: United
- See no. 3 above.
- See no. 3 above
- K Hall analysis of General Household Survey 2015, Children's Institute, UCT.